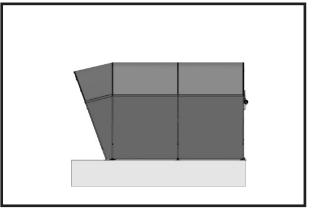


Ellipse Stage

The Ellipse stage is a brand-new, lightweight stage, perfectly suited for the growing demand for smaller events. Built from our standard frame, this cover offers an affordable and versatile solution for creating a stage system on a smaller scale. The innovative design uses 3m eave for maximum utility. Available for 9m curved structures, either in full or as a conversion kit for those with an existing Custom Covers standard curve structure. In addition to its cost-effectiveness, the Ellipse stage ensures quick and easy installation, making it an ideal choice for event organizers looking to streamline their setup without compromising on impact or visual appeal.



9m Ellipse Stage top view



9m Ellipse Stage side view

Key Features

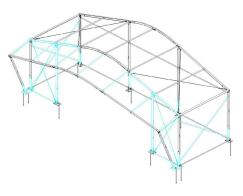
- Lightweight
- Easy to install
- · Can be used on an existing frame
- Affordable option

Compatibility

- Uses existing coverspan legs and curved roof beams
- Can be used with either plain or clear PVC roof
- 9m conversion kit
- · Installation on 3m eave only; leg extension supplied on request

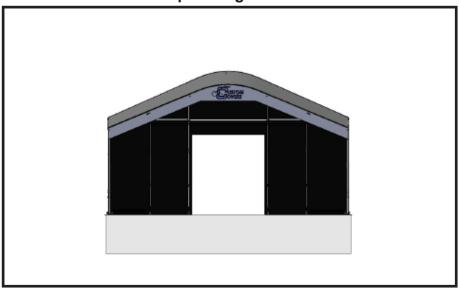
9m Conversion Kit

- Uses new purlins and eave rails
- Uses new leg extensions
- Uses new gable legs
- · Uses new roof/wall sheets and infills
- Uses new ground rails



9m conversion kit highlighted

9m Ellipse Stage front view



INNOVATIVE DESIGN custom made with customers in mind



